

# SECOND TIER CITY REGIONS IN EUROPE: WHAT POLICY MESSAGES FROM & FOR EUROPE?

Professor Michael Parkinson CBE

Adviser Vice Chancellor University of Liverpool

ESPON Conference

Brussels 2014





# Second Tier Cities in Europe:

In An Age of Austerity Why Invest Beyond the Capitals?



- European Institute for Urban Affairs, Liverpool John Moores University
- Metropolitan Research Institute, Budapest
- University of Tampere
- University of Paris Es
- University College Londor



## **Answer 4 questions**

- 1. What did we do about second tier city regions?
- 2. How did we do it?
- 3. What messages about urban performance?
- 4. What messages about urban policy?





#### 1. What Did We Do Second Tier Cities?

#### **Answers to:**

- What contribution capital & second tier cities national, EU economic performance?
- Which punch weight nationally & Europe, how and why?
- What territorial impact & implications crisis?
- Who does what better, differently in future?

#### What are second tiers?

 Larger non-capital performance affects national economy. Agreed EU OECD metro region boundaries



#### 1. What Did We Do Second Tier Cities?

#### **Respond EU policy concerns:**

- What performance second tiers, what gap capitals, what direction change?
- What policy debate member states?
- How gap seen, competitiveness or cohesion, explicit or implicit, any concern territorial impact?
- What national policy for second tiers greater targeting, increased capacity, more powers & resources, fewer constraints?



#### 1. What Did We Do Second Tier Cities?

#### **Test key arguments:**

- Decentralisation powers & resources, deconcentration investment higher performing economies
- Better second tiers better national and European economies
- Relationship capital & second tiers win-win, not zero sum
- National policies for second tiers crucial
- Critical success factors innovation, diversity, human capital, connectivity, place quality, strategic governance capacity
- Territorial governance & place matter more not less global economy



#### 2. How Did We Do It?

- Research & policy literature performance, policies, prospects
- Quantitative data 124 second tiers, 31 capitals
- Interviews European, national policy makers, private sector
- E-questionnaire
- 9 case studies Tampere, Cork, Leeds, Lyon, Turin, Munich, Barcelona, Katowice, Timisoara



# 3. What Urban Performance Messages?

- Performance cities crucial to competitiveness
- Economic contribution capital & second tier varies
- Capitals dominate but size gap varies & some cases falling
- Capitals dominate national economy more in east than west
- Many second tiers growing contribution national prosperity
- Some second tiers outperform capital

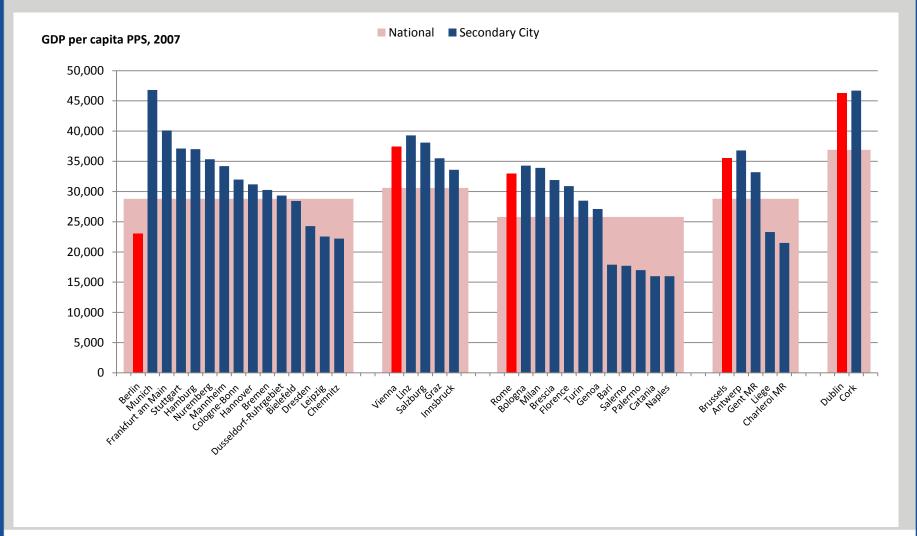


## 3. What Messages Urban Performance?

# Baseline: Gap capitals & second tiers big

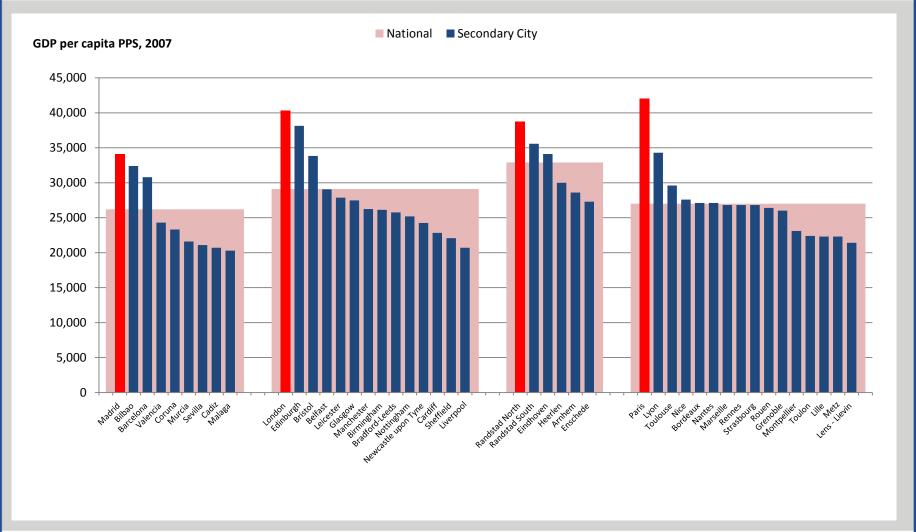


# Exceptions - Top Secondary Outperforms Capital: Germany, Austria, Italy, Belgium, Ireland



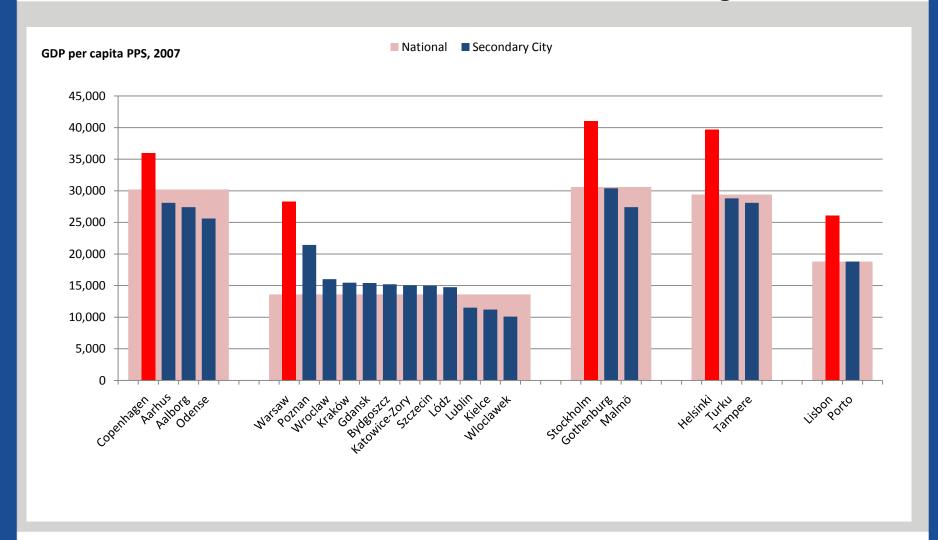


# Top Secondary Lags Capital by 5-20%: Spain, UK, Netherlands, France



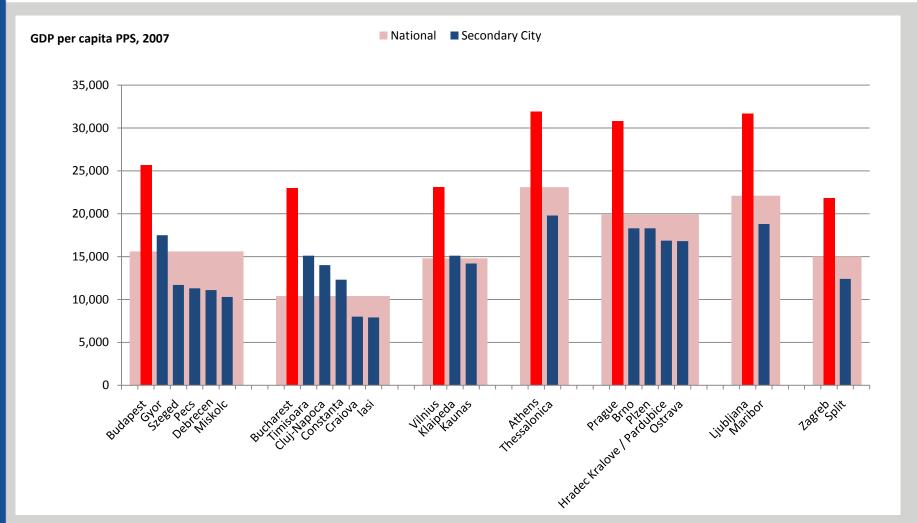


# Top Secondary Lags Capital by 20-30%: Denmark, Poland, Sweden, Finland, Portugal



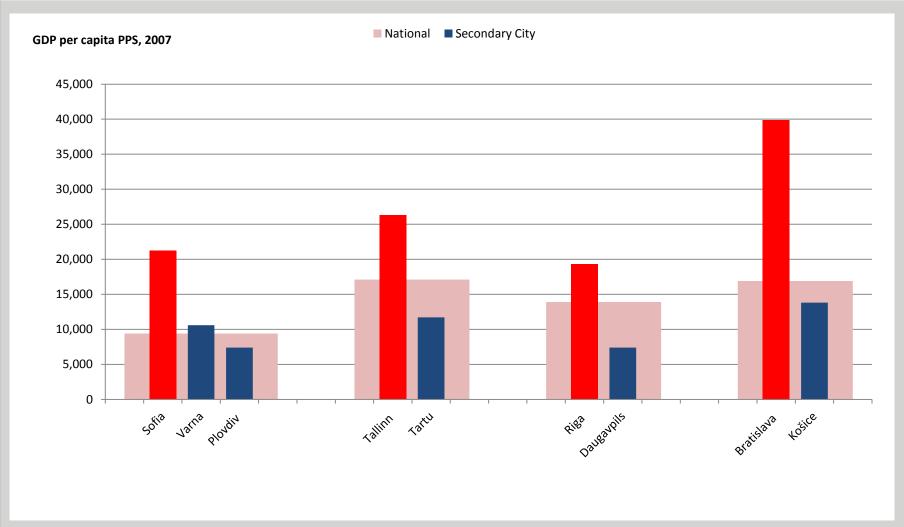


# Top Secondary Lags Capital by 30-45%: Hungary, Romania, Lithuania, Greece, Czech Republic, Slovenia, Croatia





# Top Secondary Lags Capital by 50-65%: Bulgaria, Estonia, Latvia, Slovakia



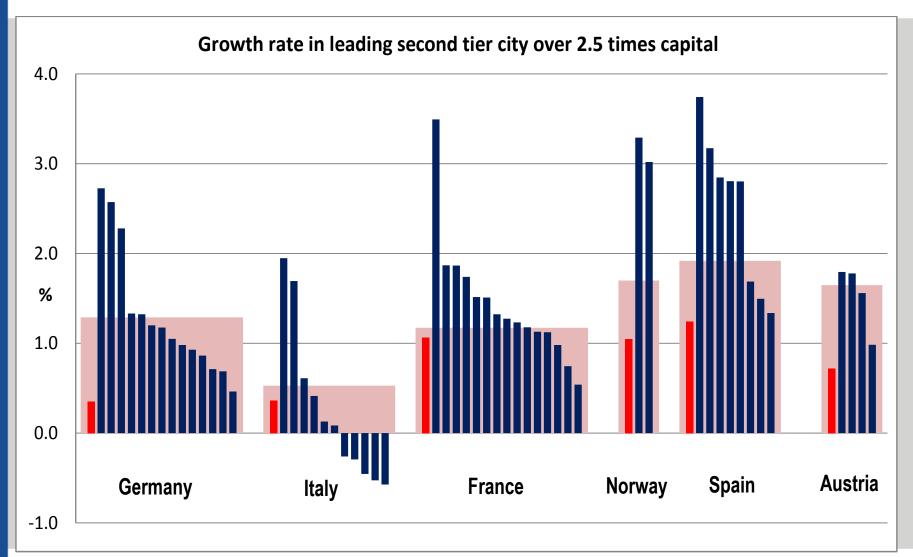


## 3. What Messages Urban Performance?

# Trend: In boom some second tiers outperformed capitals

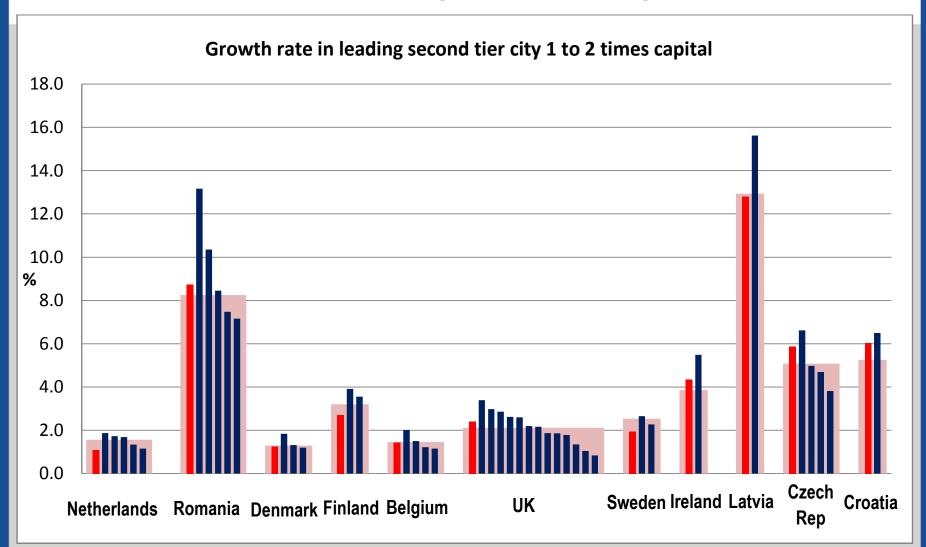


#### GDP per capita – average annual % change, 2000-7



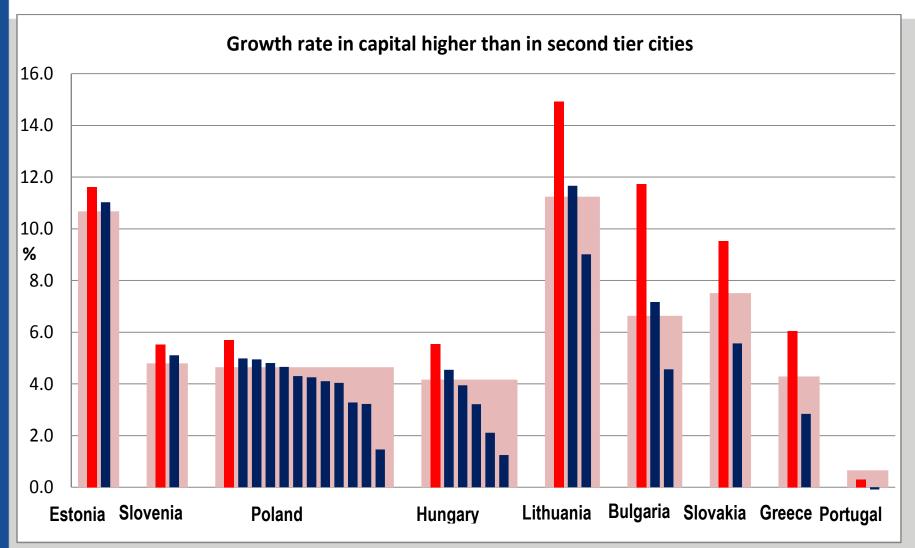


#### GDP per capita – average annual % change, 2000-7





#### GDP per capita – average annual % change, 2000-7



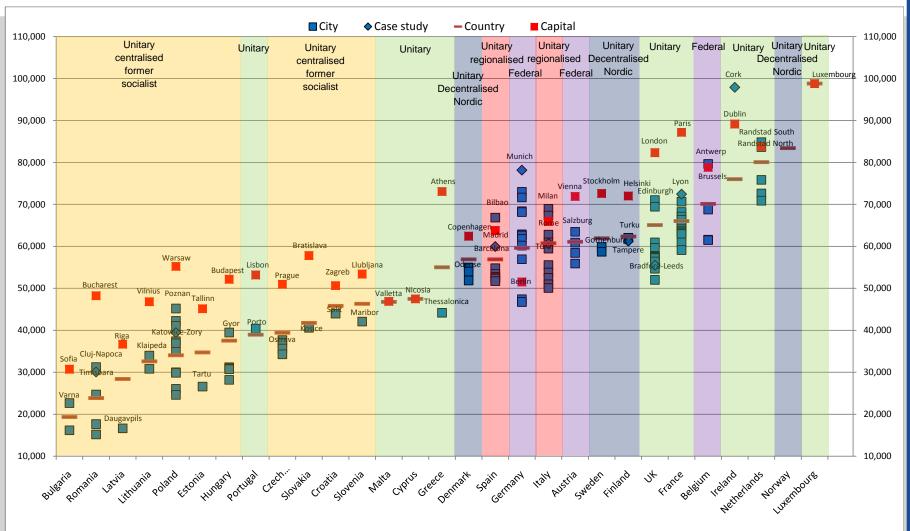


# 3. What Messages Urban Performance?

## **Governance matters**



#### Governance & Productivity Capitals and Second Tiers 2007





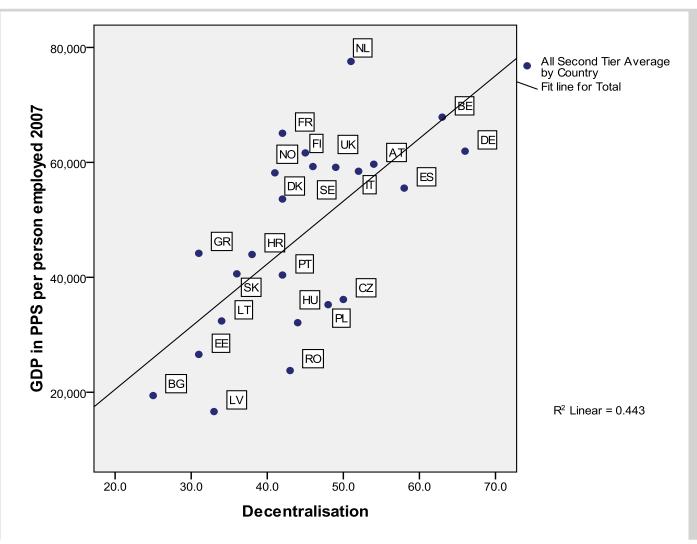
# 3. What Urban Performance Messages?

#### **Greater decentralisation**

**Greater productivity second tiers** 



#### Decentralisation and Second Tier Cities' Average Productivity 2007





# 3. What Urban Performance Messages?

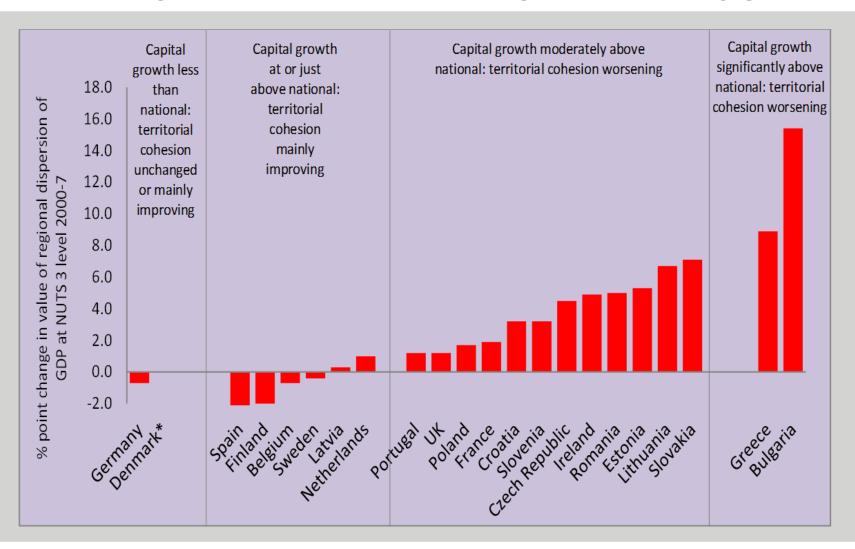
# Capitals grow, regional inequality grows

Second tiers grow, regional inequality falls





#### Capital grows more than nation: Regional inequality grows





# 3. What Urban Performance Messages?

#### **Significant Risk:**

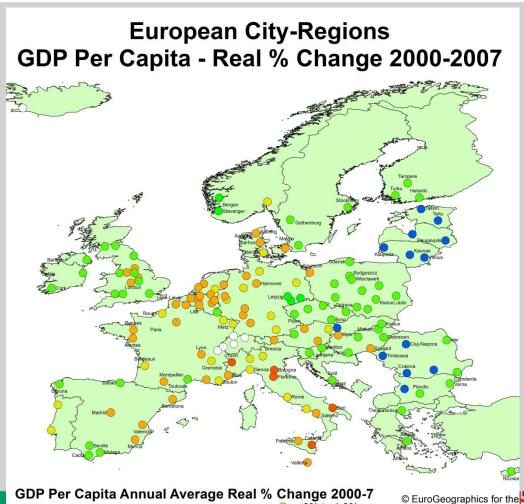
- Crisis undermine achievements second tiers
- Competition public & private investment widen gaps within second tiers
- Competition widen gap between second tiers & capitals



# Impact Boom European City Regions

#### **Growth Years**

- Growth across Europe, range of performance
- Strong growth Baltics,
   Central & South East Europe
- Steady growth in Western Europe
- Southern Europe: some falling back (Italy)
- UK: relatively strong performance





EU27 - Annual Average % change in GDP Per Capita 2000-7 = 2.0% 8.1% to 16%2.1% to 8.0%

-0.1% - -0.6%

© EuroGeographic

Level: Me

Level. I



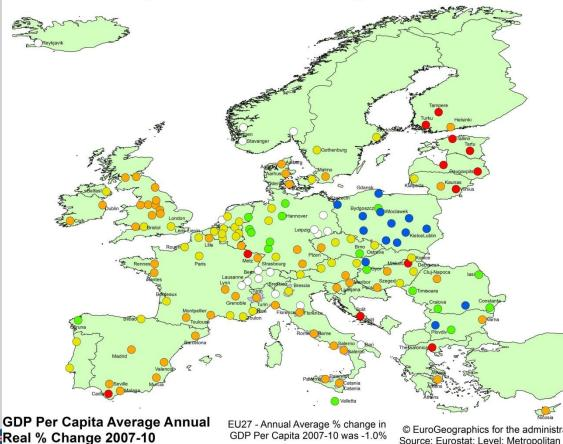


#### Impact Crisis European City Regions

#### Recession

- Falls across Europe
- Reversal in Baltics
- Continuing strong performance in Poland & South East
- Western Europe declines except Germany
- Southern Europe decline
- UK: Falls nationwide, London, Bristol, Belfast, slightly better







-0.1% - -1.4% -1.5% - -3.0% -3.1% - -6.7%

Source: Eurostat; Level: Metropolitan Figures are deflated to sh No data currently available Data for Italian cities are based of



# 4. What Emerging Story?

#### **Policy impact:**

- Countries typically concentrate attention, resources capitals at expense second tiers
- Little explicit policy debate relationship. Most focus cohesion
- But some beginning focus economic performance secondary
- Some have national policies promote urban competiveness innovation, diversity, skills, connectivity, place quality, governance.
- Some policies made difference & helped second tiers grow
- Cities do better countries less administrative centralisation & economic concentration, & cities greater powers, resources & responsibilities.
- Some cities helped their national economy perform better





# 4. What Policy Messages?

- Number second tiers country sustain depends size, level development
- Smaller countries and currently East less scope develop second tier cities complement capital
- But policy aim should still be more high performing second tiers
- Economic governance at scale crucial
- Government territorial investment decisions leading or lagging, bigger or smaller, capital or secondary - must be more explicit
- Deconcentration, decentralisation, policy focus second tiers can help
- EU greater focus territory economic place making



# 4. What Wider Policy Messages?

#### Successful investment in age austerity

- Relationship capital second tiers not zero-sum, but win-win
- Diseconomies scale governments encourage development second tier cities complement capital
- Little demand artificially limit capitals
- Increase national economic pie encourage second tiers not kill golden goose



# 4. What Wider Policy Messages?

#### Successful investment in age austerity

- Decentralise responsibilities & resources, deconcentrate investment
- Territorial economic governance at scale
- More systematic national policies second tier cities
- Greater transparency territorial investment
- Mainstream money & policies matter most not urban initiatives
- Invest second tiers when (i) gap capital big, growing; (ii) weak business infrastructure because underinvestment (iii) negative externalities capital